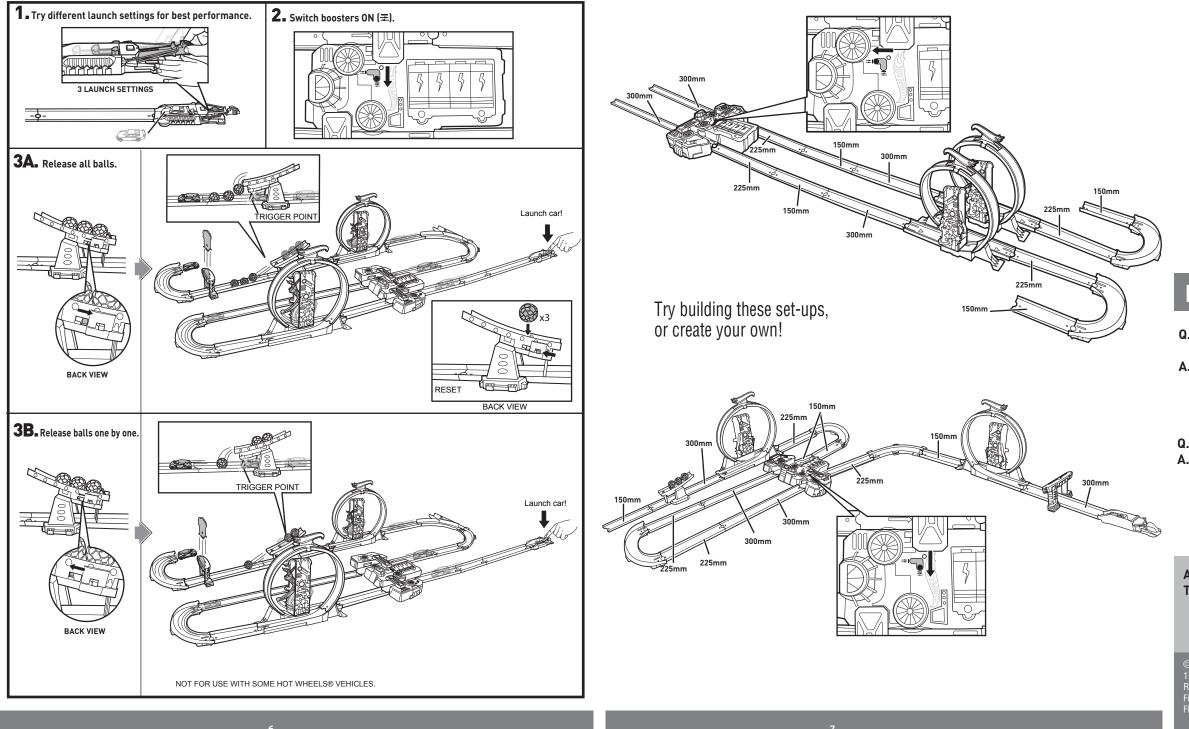
TO PLAY

BUILD MULTIPLE LAYOUTS



MORE WAYS TO PLAY

Connect to other Hot Wheels® sets (sold separately).

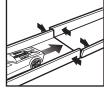
INSTRUCTIONS



TRACK BUILDER TOTAL TURBO TAKEOVER[™] Track Set


PERFORMANCE TIPS

- Q. My cars keep crashing on the tracks for no reason. What is the problem?
- A. Clear all obstructions on the tracks. Adjust track side walls at each connection point.



WHEELS

Q. My car keeps slowing down by itself on the tracks.
A. Lint may collect around your car's axles. This may cause the car to run slowly. Use tweezers or a toothpick to remove lint.



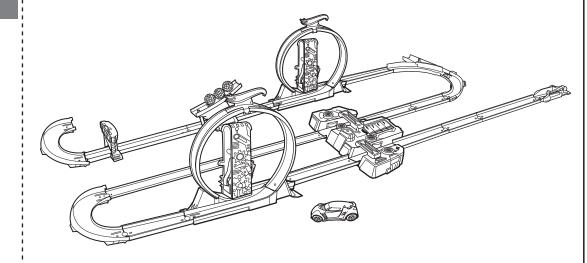
4+

service.mattel.com HOTWHEELS.com

ADD ON TO YOUR RACE WITH ADDITIONAL TRACK BUILDER STUNTS & ACCESSORIES! TO LEARN MORE ABOUT TRACK BUILDER GO TO:

HOTWHEELS.COM/TRACKBUILDER

2014 Mattel. All Rights Reserved. Mattel, Inc., 636 Girard Avenue, East Aurora, NY 14052, U.S.A. Consumer Relations -800-524-8697. Mattel U.K. Ltd., Vanwall Business Park, Maidenhead SL6 4UB. Helpline 01628 500303. Mattel Australia Pty., Ltd. ichmond, Victoria. 3121. Consumer Advisory Service - 1300 135 312. Mattel East Asia Ltd., Room 503-09, North Tower, World nance Centre, Harbour City, Tsimshatsui, HK, China. Diimport & Diedarkan Oleh: Mattel SEA Ptd Ltd.(993532-P) Lot 13.5, 13th oor, Menara Lien Hoe, Persiaran Tropicana Golf Country Resort, 47410 PJ. Malaysia. Tel:03-78803817, Fax:03-78803867.



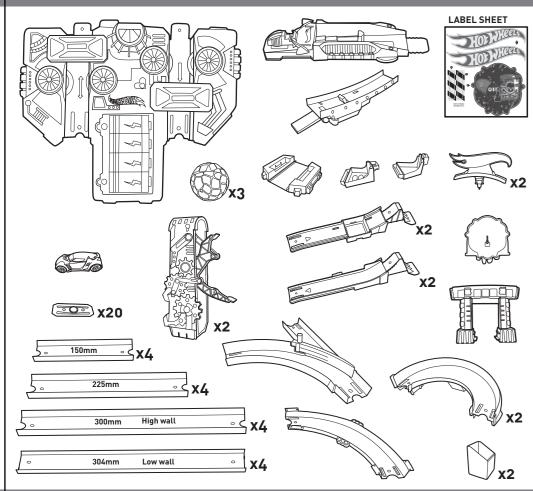




Requires 4 - C size (LR14) Alkaline batteries, not included. Dispose of battery(ies) safely.

PLEASE KEEP THESE INSTRUCTIONS FOR FUTURE REFERENCE AS THEY CONTAIN IMPORTANT INFORMATION.

CONTENTS

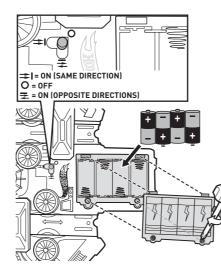


APPLY LABELS

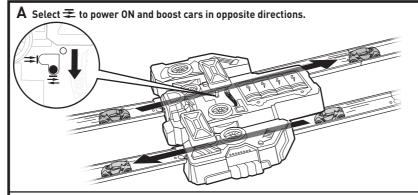


BATTERY INSTALLATION

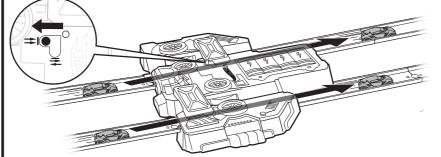
- Unscrew the battery cover with a Phillips head screwdriver (not included).
- Install 4 new "C" size (LR14) alkaline batteries (not included) in the orientation (+/-) shown.
- Replace battery cover and tighten screws.
- For longer life use alkaline batteries.
- Replace batteries when boosters can no longer propel cars through the track set.




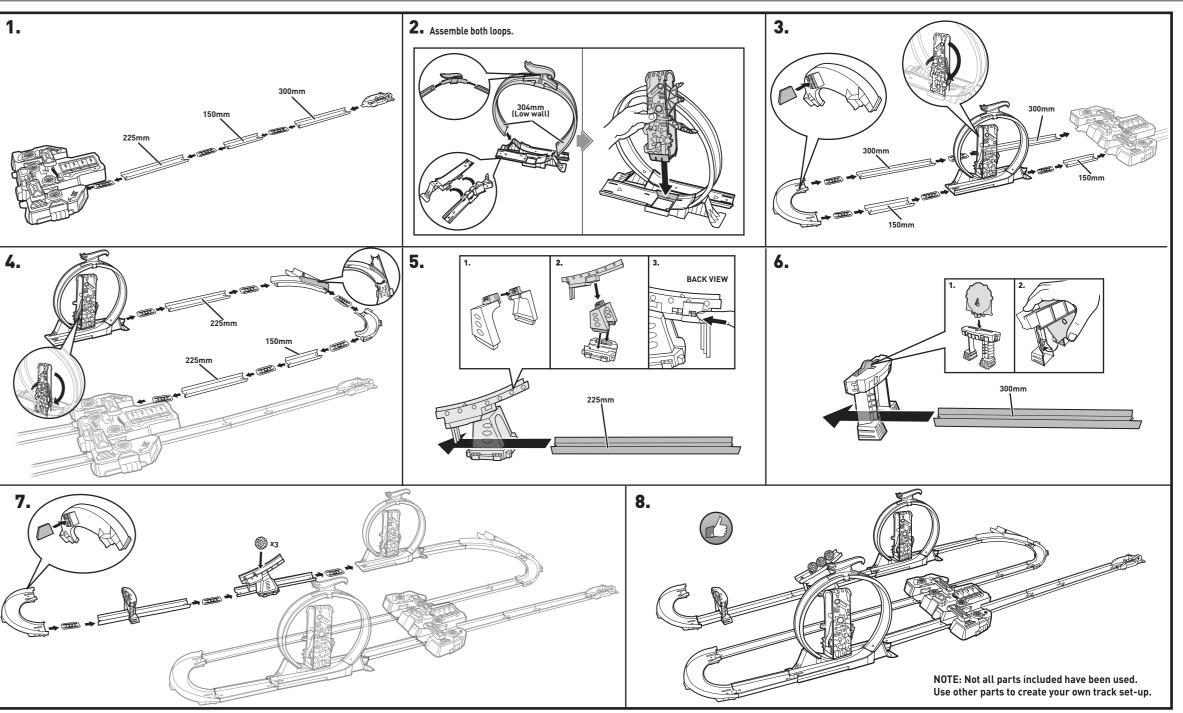
BOOSTER FEATURES



B Select ⇒ to power ON and boost cars in the same direction.







ASSEMBLY