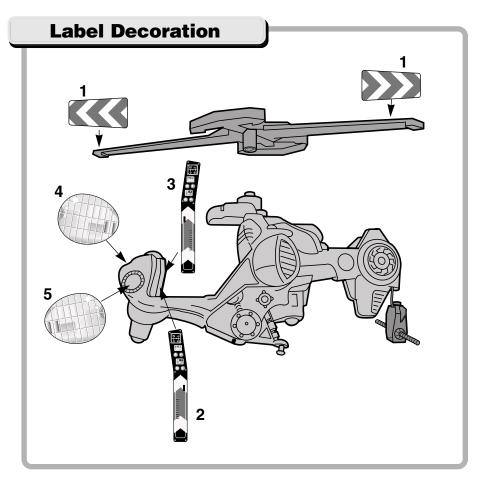


Please save these instructions for future reference.

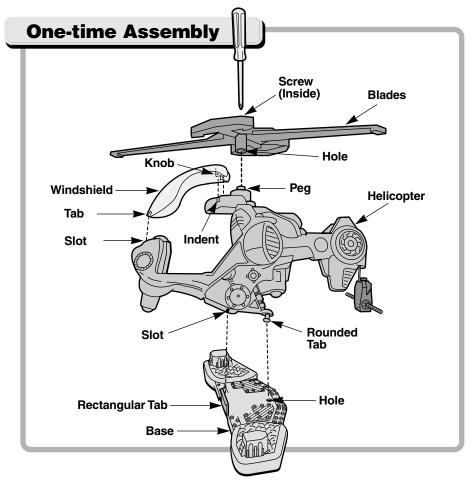
Adult assembly is required.

Tool needed for assembly: Phillips Screwdriver.





- Make sure the areas where the labels will be applied are clean and dry.
- Apply the labels as indicated in the illustration.
- For best results, avoid applying the labels more than once.




- Insert and snap the rectangular tab on the base into the slot in the helicopter.
- Insert and snap the rounded tab on the helicopter into the hole in the base.
- Fit the hole in the underside of the blades onto the peg on the helicopter.

Helpful Hint: Align the notch in the blades hole with the notch on the helicopter peg.

- Insert a Phillips screwdriver into the hole in the top side of the blades and tighten the screw. Do not over-tighten.
- Slide the knobs on each side of the windshield into the indents at the top of the helicopter.
- Snap the tab on the front of the windshield into the slot on the front end of the helicopter.

Helpful Hint: The windshield may have been factory assembled.

One-time assembly is now complete.



- Pull the retracting rope to rotate the blades.
- Fit any of the Rescue Heroes™ equipment packs (sold separately) to the pack holders on the helicopter base.



Questions? We'd like to hear from you!

Call Fisher-Price® Consumer Affairs, toll-free at **1-800-432-KIDS**, 8 AM - 6 PM EST Monday through Friday. Hearing-impaired consumers using TTY/TDD equipment, please call 1-800-382-7470. Or, write to:

Fisher-Price® Consumer Affairs, 636 Girard Avenue, East Aurora, New York 14052.

If you have any questions about this product:

In CANADA - Mattel Canada Inc., 6155 Freemont Blvd., Mississauga, Ontario L5R 3W2. Questions? 1-800-567-7724. In GREAT BRITAIN - Mattel U.K., Ltd., Helpline: 01628 500302.

In AUSTRALIA - Mattel Australia Pty. Ltd., 658 Church Street, Locked Bag #870, Richmond, Victoria 3121 Australia. Consumer Advisory Service 1-800-800-812 (valid only in Australia).

Fisher-Price, Inc., a subsidiary of Mattel, Inc., East Aurora, New York 14052, U.S.A. ©1998 Mattel, Inc. All rights reserved.

® and ™ designate U.S. trademarks of Mattel, Inc.

Printed in Hong Kong 72844 1 72844-0920