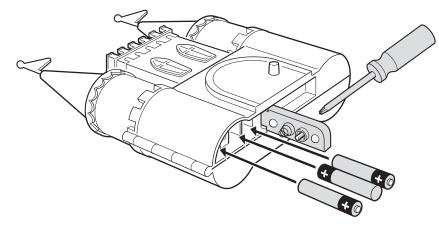
## **Battery Replacement**

Toy requires 3 replaceable AAA or LR03 alkaline batteries. Replace batteries when sound becomes distorted. To replace batteries, use a Phillips head screwdriver (not included) to open battery door. Insert 3 replaceable AAA or LR03 alkaline batteries as shown. Use either AAA or LR03 alkaline batteries or equivalent. Replace battery cover and screw closed.

**ATTENTION:** Non-alkaline batteries may not power this toy. Replace with alkaline batteries for longest life and best performance.




## BATTERY SAFETY INFORMATION:

- 1. Non-rechargeable batteries are not to be recharged.
- 2. Rechargeable batteries are to be removed from the toy before being charged.
- 3. Rechargeable batteries are only to be charged under adult supervision.
- 4. Do not mix alkaline, standard (carbon-zinc), or rechargeable (nickel-cadmium) batteries.
- 5. Do not mix old and new batteries
- 6. Only batteries of the same or equivalent type as recommended are to be used.

- 7. Batteries are to be inserted with the correct polarity.
- 8. Exhausted batteries are to be removed from the toy.
- 9. The supply terminals are not to be shortcircuited.
- 10. Dispose of batteries safely.
- 11. Do not dispose of in fire as batteries may explode or leak.







Requires 3 AAA alkaline batteries. For longer life use only alkaline batteries. Colors and decorations may vary from those shown.

> Please remove everything from the package and compare to the contents shown here. If any items are missing, please call 1-800-524-TOYS.

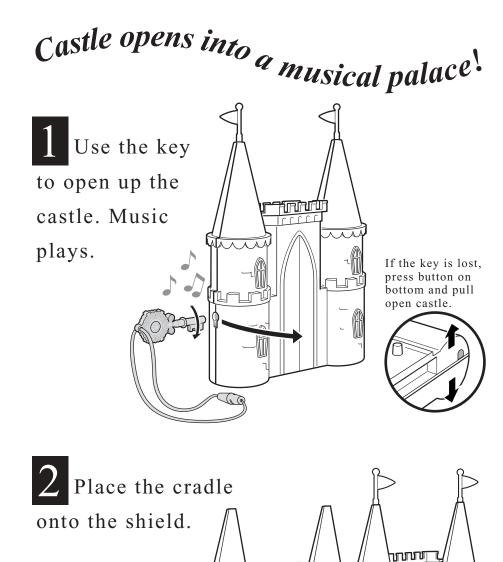


Keep these instructions for future reference as they contain important information.





© ©2003 Mattel, Inc. El Segundo, CA 90245 U.S.A. All Rights Reserved.



ามามาก

 $\mathbb{D}$ 



Turn the knob on the "outside" of the

castle to start the rocking action.

