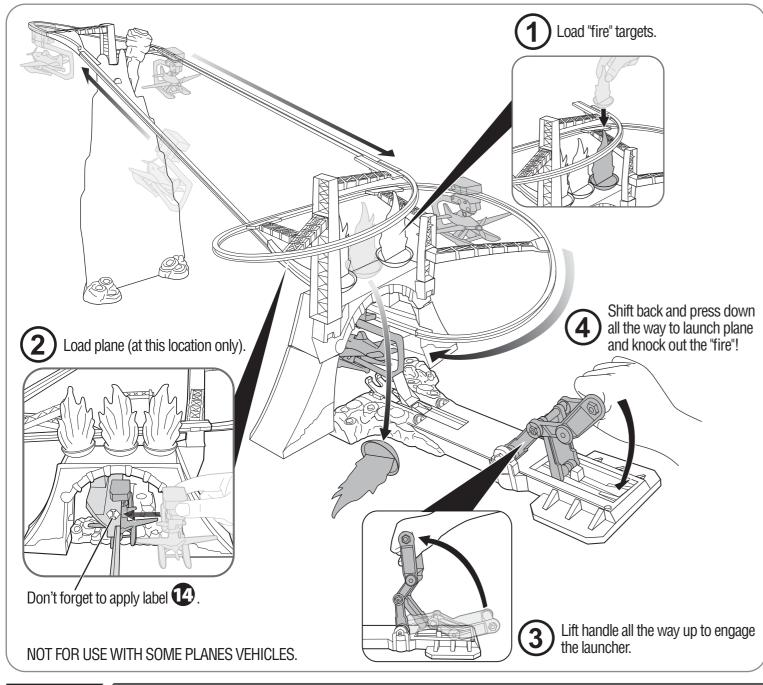
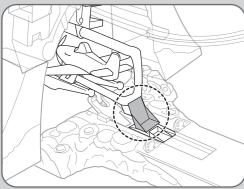
TO PLAY



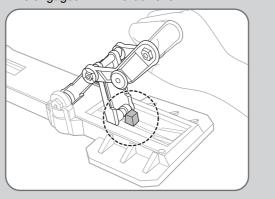
PERFORMANCE TIPS

For best launch performance:





B. Before launching, make sure the handle is engaged with the launcher.



Disnep PISTON PEAK AIR ATTACK PLANES INSTRUCTIONS **FIRE&ŘESCUE** CONTENTS REFER TO LETTERS MOLDED ON TOY PARTS AND THROUGHOUT THE INSTRUCTIONS TO HELP WITH ASSEMBLY. **Bridge Section** Waterfall Section G H Chip art Accessories Short Track Middle Track Label Sheet Long Track **APPLY LABELS** Helpful Hint: Apply labels before assembly by number as indicated. **IF 9 :::**[] Front P Ð Back

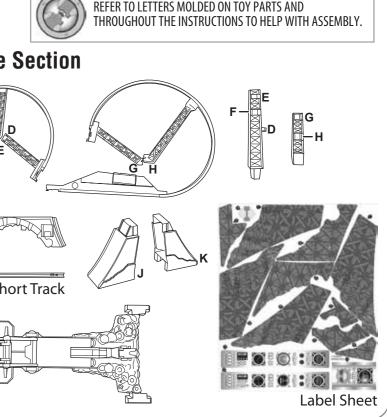
©2014 Mattel. All Rights Reserved.

Mattel, Inc., 636 Girard Avenue, East Aurora, NY 14052, U.S.A. Consumer Relations 1-800-524-8697. Mattel U.K. Ltd., Vanwall Business Park, Maidenhead SL6 4UB. Helpline 01628 500303. Mattel Australia Pty., Ltd., Richmond, Victoria. 3121.Consumer Advisory Service - 1300 135 312. Mattel East Asia Ltd., Room 503-09, North Tower, World Finance Centre, Harbour City, Tsimshatsui, HK, China. Diimport & Diedarkan Oleh: Mattel SEA Ptd Ltd.(993532-P) Lot 13.5, 13th Floor, Menara Lien Hoe, Persiaran Tropicana Golf Country Resort, 47410 PJ. Malaysia. Tel:03-78803817, Fax:03-78803867.

© Disney

www.disney.com/planes

4





service.mattel.com

BFM28-0920

1

ASSEMBLY

