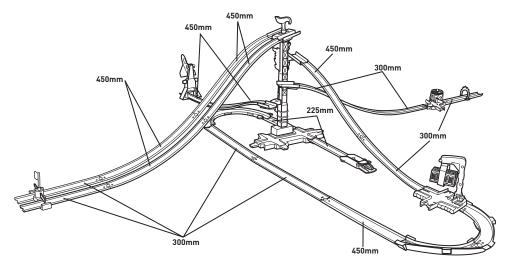
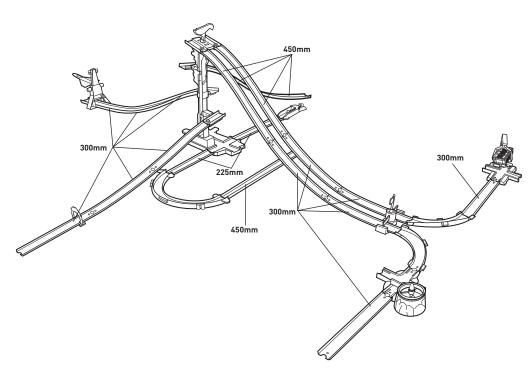
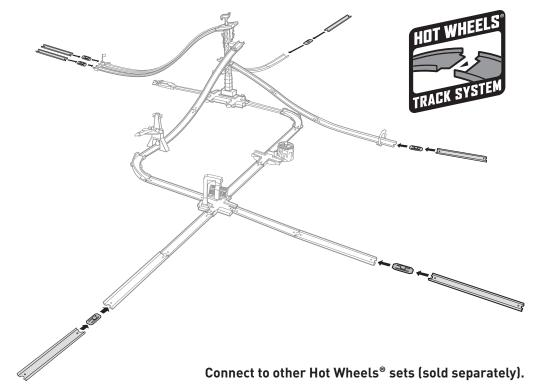
BUILD MULTIPLE LAYOUTS



Try building these set-ups, or create your own!

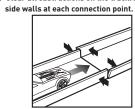


MORE WAYS TO PLAY

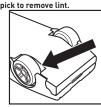


PERFORMANCE TIPS

- Q. My car keeps crashing on the track for no reason.
 What is the problem?
- A. Clear all obstructions on the track. Adjust track



- Q. My car keeps slowing down by itself on the track.
- A. Lint may collect around your car's axles. This may cause the car to run slowly. Use tweezers or a toothoick to remove lint.



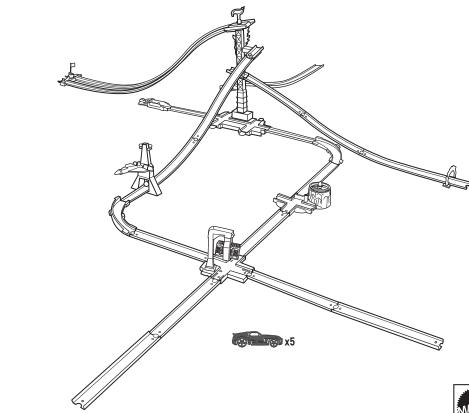
ADD ON TO YOUR RACE WITH ADDITIONAL TRACK BUILDER STUNTS & ACCESSORIES! TO LEARN MORE ABOUT TRACK BUILDER GO TO:

HOTWHEELS.COM/TRACKBUILDER

©2014 Mattel. All Rights Reserved. Mattel, Inc., 636 Girard Avenue, East Aurora, NY 14052, U.S.A. Consumer Relations 1-800-524-8697. Matte U.K. Ltd., Vanwall Business Park, Maidenhead SL6 4UB. Helpline 01628 500303. Mattel Australia Pty., Ltd., Richmond, Victoria. 3121. Consume Advisory Service - 1300 135 312. Mattel East Asia Ltd., Room 503-09, North Tower, World Finance Centre, Harbour City, Tsimshatsui, HK, China Diimport & Diedarkan Oleh: Mattel SEA Ptd Ltd.(993532-P) Lot 13.5, 13th Floor, Menara Lien Hoe, Persiaran Tropicana Golf Country Resort, 47410 PJ. Malaysia. Tel:03-78803817, Fax:03-78803867.



TRACK BUILDER MEGA PACK





service.mattel.com **HOTWHEELS.com**

INSTRUCTIONS

PLEASE KEEP THESE INSTRUCTIONS FOR FUTURE REFERENCE AS THEY CONTAIN IMPORTANT INFORMATION.

6

HIT TRIGGER POINT TO LAUNCH PROPELLER!

WARNING: DO NOT AIM AT EYES OR FACE.
ONLY USE PROJECTILES SUPPLIED WITH THIS TOY.

NOT FOR USE WITH SOME HOT WHEELS® VEHICLES.

DO NOT FIRE AT POINT BLANK RANGE.

TO PLAY (CONTD.)

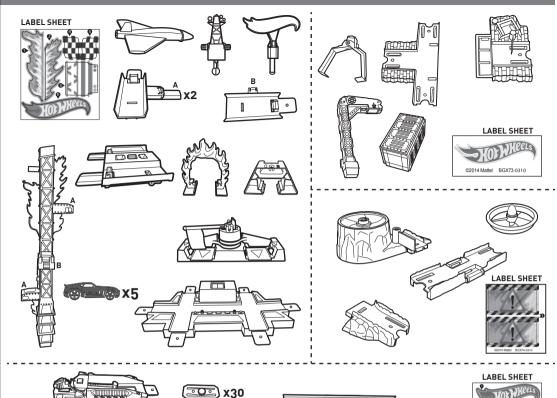
5. RESET TO PLAY AGAIN!

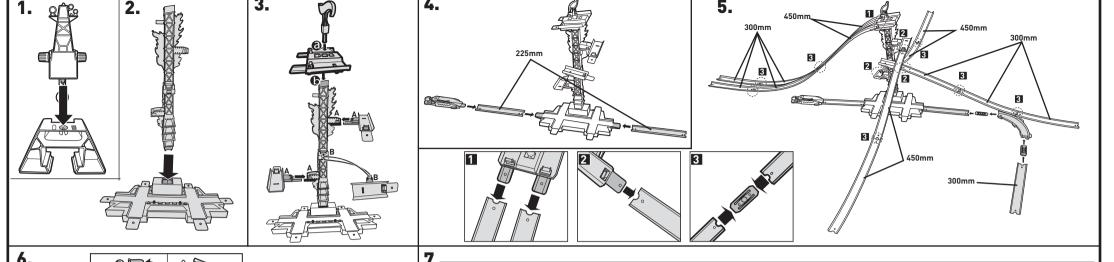
CONTENTS

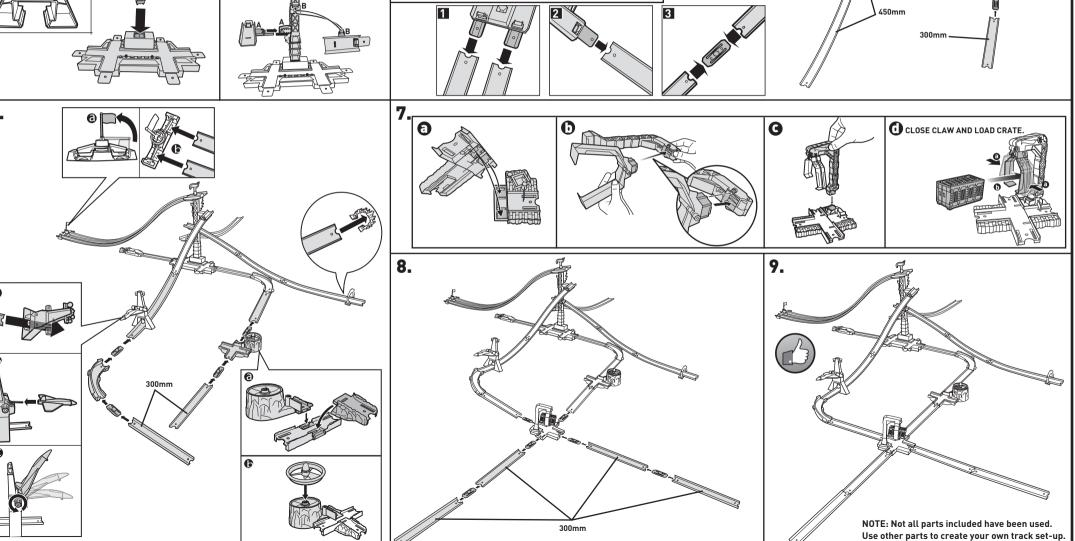
ASSEMBLY

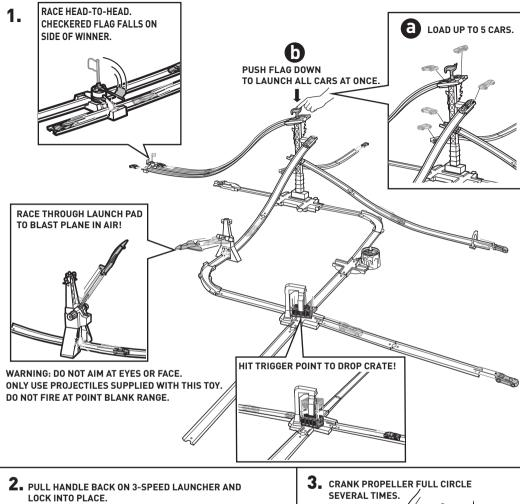
TO

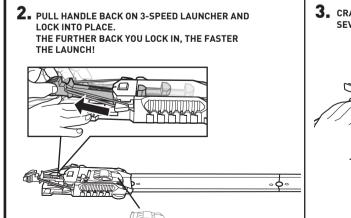
TO PLAY

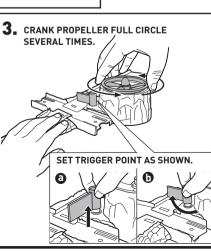












APPLY LABELS

