nickelodeon



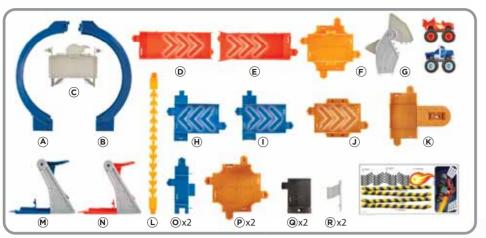
Monster Dome Playset

INSTRUCTIONS

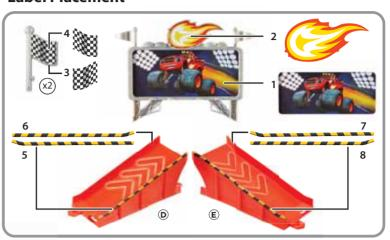
Keep these instructions for future reference as they contain important information.


PARTS / LABEL PLACEMENT

Parts



Label Placement

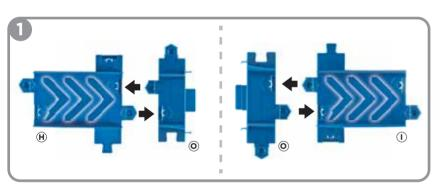


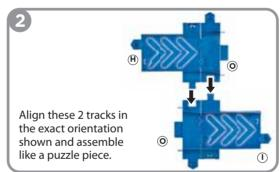


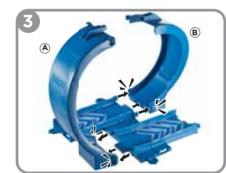
Push to connect.



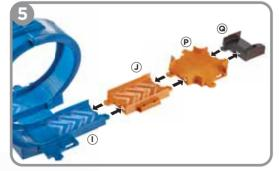
ASSEMBLY









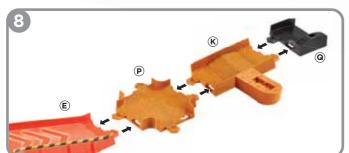









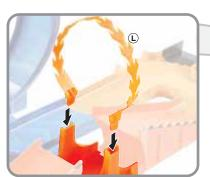










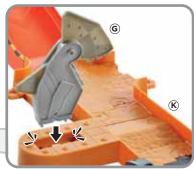




TOP VIEW







NOTE: This step is a "**ONE-TIME SNAP**". Once this part is inserted, it cannot be taken apart.

HOW TO PLAY

Blaze into STEM! Science Technology Engineering Math



Momentum is the strength of a moving thing, measured by both its speed and weight. The harder you hit the launcher, the more momentum Blaze and Crusher will have to zoom down the track, around the loop, and through the flaming ring!

2 Launchers!




1. Load the vehicles into the launchers.



2. Slam down on the back of the launchers with your fist to race.

360° Loop!




When assembling the track be sure the launcher is placed directly in front of the 360° loop for optimal performance.

Ring of Fire!



Fly through the ring of fire!

Chomping Sharkbot!



Watch out for the chomping sharkbot!

Racing Flags!



Race through the racing flags!

REARRANGE FOR OTHER LAYOUTS

