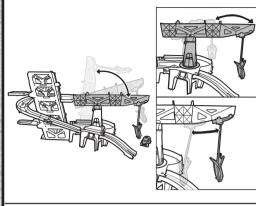
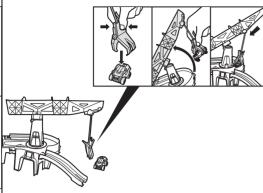
3 TO PLAY

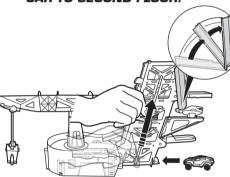
A1. WORKING CRANE.



A2. MOVE CAR AROUND.



B1. DRIVE INTO ELEVATOR AND LIFT CAR TO SECOND FLOOR.

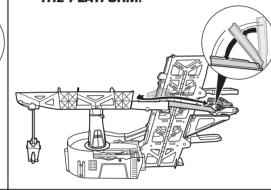


B3. OPEN GATE AND SWITCH

THE RAMP.


DIVERTER TO CONTINUE DOWN

B2. PUSH CAR OUT AND AROUND THE PLATFORM.

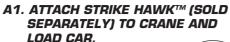


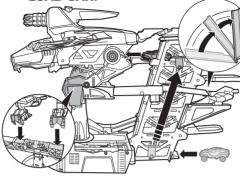
B4. ALTERNATIVELY, DIVERT CAR ONTO PLATFORM. USE LIFT FOR REPAIRS OR ROLL DOWN THE SECRET RAMP.

BACK VIEW

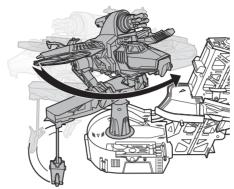


4 MORE WAYS TO PLAY

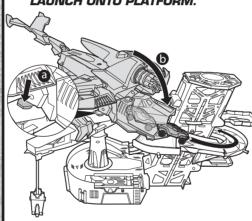




A2. ROTATE STRIKE HAWK™ TO FACE THE PLATFORM.



A3. MOVE CAR INTO COCKPIT, THEN LAUNCH ONTO PLATFORM.



A4. TILT CHOPPER FORWARD TO RELEASE CRANE, THEN "FLY" AWAY.



B. WORKS WITH OTHER ELITE RESCUE™ VEHICLES (SOLD SEPARATELY).



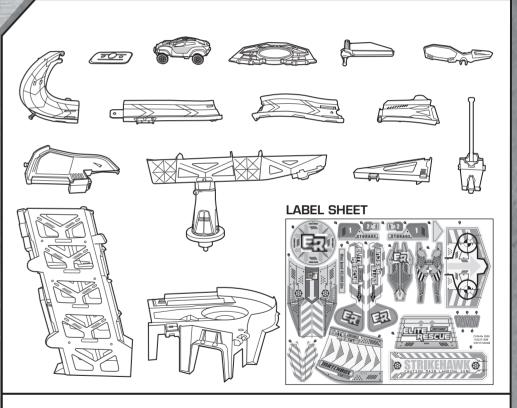


4+ MATTEL CHN40-0970G1

ON A MISSION

INSTRUCTIONS: <u>MISSION:™rescue</u> headquarters™

CONTENTS



©2015 Mattel. All Rights Reserved. Mattel, Inc., 636 Girard Avenue, East Aurora, NY 14052, U.S.A. Consumer Services 1-800-524-8697. Mattel U.K. Ltd., Vanwall Business Park, Maidenhead SL6 4UB. Helpline 01628 500303. Mattel Australia Pty., Ltd., Richmond, Victoria. 3121.Consumer Advisory Service - 1300 135 312. Mattel East Asia Ltd., Room 503-09, North Tower, World Finance Centre, Harbour City, Tsimshatsui, HK, China. Tel.: (852) 3185-6500. Diimport & Diedarkan Oleh: Mattel Southeast Asia Pte. Ltd., No 19-1, Tower 3 Avenue 7, Bangsar South City, No 8, Jalan Kerinchi, 59200 Kuala Lumpur, Malaysia. Tel: 03-78803817, Fax: 03-78803867.

SERVICE.MATTEL.COM

APPLY LABELS FRONT Background 45,000 lbs 6 7

