

ATTACHING TARGETS



Y8620/BBY17

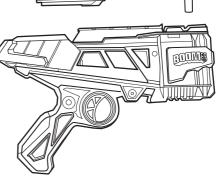
5 CLEANING DARTS

©2014 Mattel. All Rights Reserved. Mattel, Inc., 636 Girard Avenue, East Aurora, NY 14052, U.S.A. Consumer Services 1-800-524-8697. Mattel U.K. Ltd., Vanwall Business Park, Maidenhead SL6 4UB. Helpline 01628 500303. Mattel Australia Pty., Ltd., Richmond, Victoria. 3121.Consumer Advisory Service - 1300 135 312. Mattel East Asia Ltd., Room 503-09, North Tower, World Finance Centre, Harbour City, Tsimshatsui, HK, China. Tel.: (852) 3185-6500. Diimport & Diedarkan Oleh: Mattel Southeast Asia Pte. Ltd., No 19-1, Tower 3 Avenue 7, Bangsar South City, No 8, Jalan Kerinchi, 59200 Kuala Lumpur Malaysia. Tel: 03-78803817, Fax: Avenue 7, bangsa. 19











CONTENTS

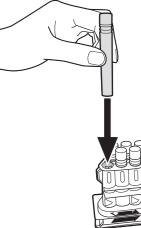
WARNING: Do not aim at eyes or face. Only use projectiles supplied with this toy. Do not fire at point blank range. TO AVOID INJURY: Do not modify rounds, darts, or dart blaster. Always wear appropriate eye-wear, sold separately.

Please keep these instructions for future reference as they contain important information

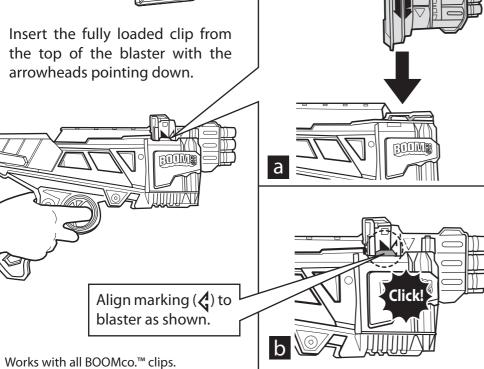




A. Fully load clip with darts.

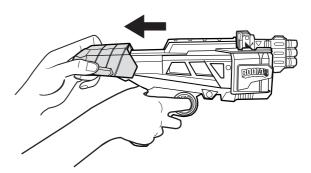


B. Insert the fully loaded clip from the top of the blaster with the arrowheads pointing down.

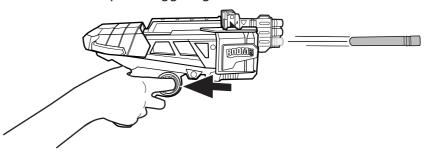




A. Pull slide all the way back and release.



B. Press trigger to fire! Pull slide back and press trigger again to fire the next dart!



C. Remove empty clip and reload!

