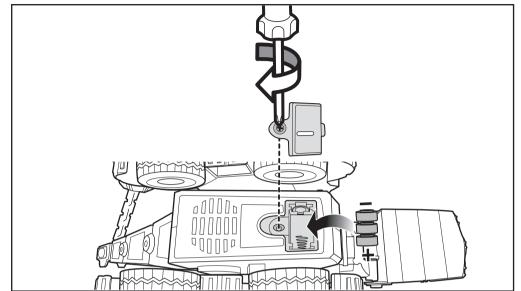
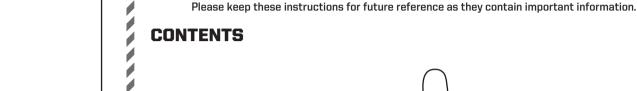
## **BATTERY INSTALLATION**



- · Batteries included are for demonstration purposes only.
- · Replace the batteries if sounds distort.
- . Unscrew the battery cover with a Phillips head screwdriver (not included).
- · Remove batteries and dispose of them safely.
- Install 3 new button cell (AG13, LR44) batteries in the orientation (+/-) shown.
- · Replace battery cover and tighten screw.
- · For longer life, use alkaline batteries.

## BATTERY SAFETY INFORMATION


- In exceptional circumstances batteries may leak fluids that can cause a chemical burn injury or ruin your product. To avoid battery leakage:
- · Non-rechargeable batteries are not to be recharged.
- · Rechargeable batteries are to be removed from the product before being charged.
- ·Rechargeable batteries are only to be charged under adult supervision.
- •Do not mix alkaline, standard (carbon-zinc), or rechargeable (nickel-cadmium) batteries.
- . Do not mix old and new batteries.
- . Only batteries of the same or equivalent type as recommended are to be used.
- Batteries are to be inserted with the correct polarity.
- · Exhausted batteries are to be removed from the product.
- . The supply terminals are not to be short-circuited.
- · Dispose of battery(ies) safely.
- Do not dispose of this product in a fire. The batteries inside may explode or leak.



THESE SHOWS NOT THE REAL

A CONTRACTOR OF A CONTRACT

<u>elianaw</u>



INSTRUCTIONS

©2016 Mattel. All Rights Reserved. \* and \*\* designate U.S. trademarks of Mattel, except as noted. Mattel, Inc., 636 Girard Avenue, East Aurora, NY 14052, U.S.A. Consumer Services 1-800-524-8697. Mattel U.K. Ltd., Vanwall Business Park, Maidenhead SL6 4UB. Helpline 01628 500303. Mattel Australia Pty., Ltd., Richmond, Victoria. 3121.Consumer Advisory Service - 1300 135 312. Mattel East Asia Ltd., Room 503-09, North Tower, World Finance Centre, Harbour Asst. DWP88 City, Tsimshatsui, HK, China. Tel.: (852) 3185-6500. Diimport & Diedarkan Oleh: Mattel Southeast Asia Pte. Ltd., No 19-1, Tower 3 Avenue DKB98-0971 7, Bangsar South City, No 8, Jalan Kerinchi, 59200 Kuala Lumpur, Malaysia. Tel: 03-78803817, Fax: 03-78803867 1100653290 DOM

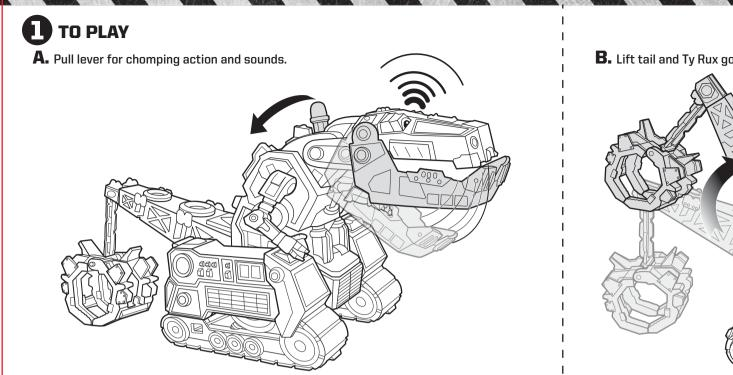




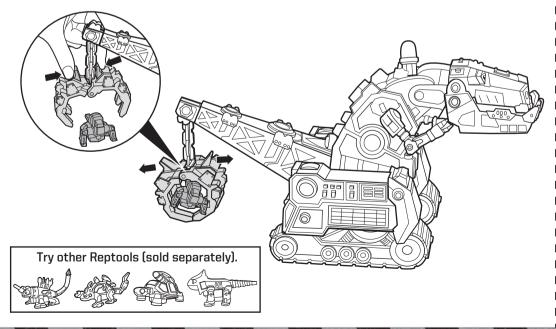
3+

Dinotrux © 2017 DreamWorks Animation LLC. All Rights Reserved.

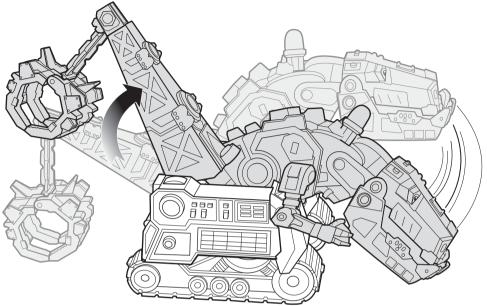
Protect the environment by not disposing of this product with household waste (2012/19/EU). Check your local authority for recycling advice and facilities.



**C.** Carry Reptool (sold separately) with the tail claw.



**B.** Lift tail and Ty Rux goes low.



**D.** Attach a Reptool (sold separately) to Ty Rux's back!

