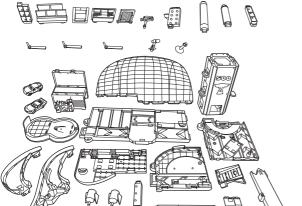



4+

Please keep these instructions for future reference as they contain important information.

CONTENTS

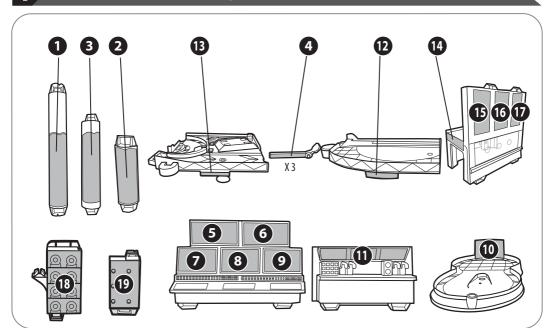


WARNING: CHOKING HAZARD – Small parts. Not for children under 3 years.

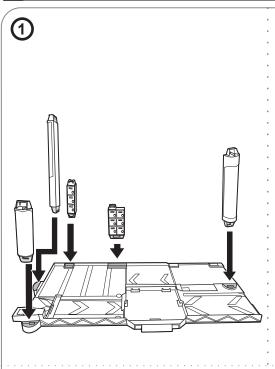


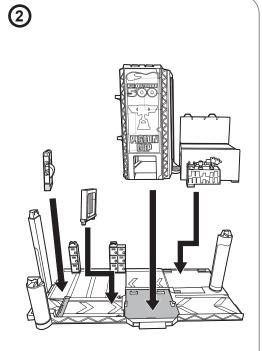
DENEY PIXAR

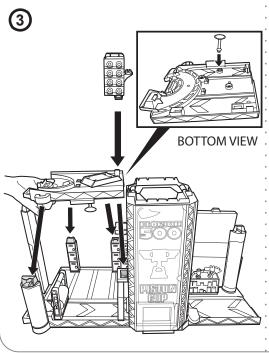
1 APPLY LABELS

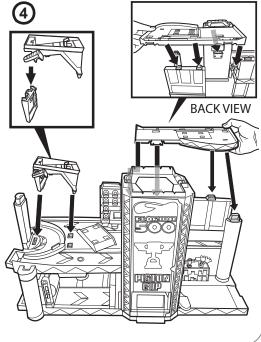


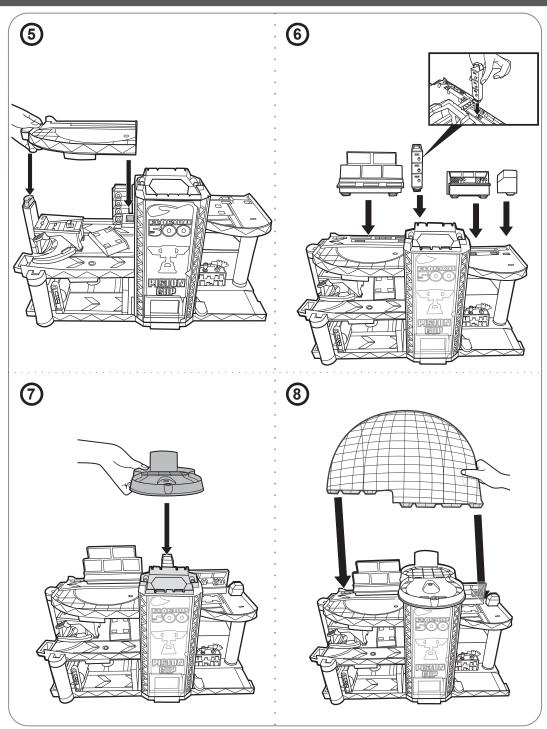
2 ASSEMBLY

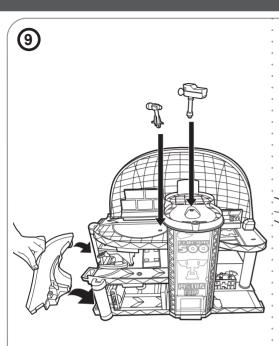





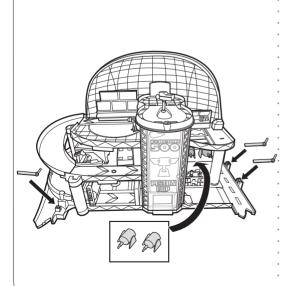


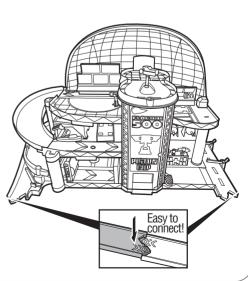


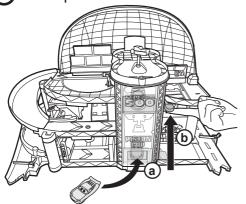




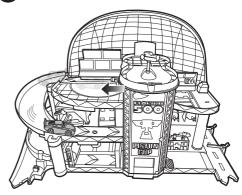




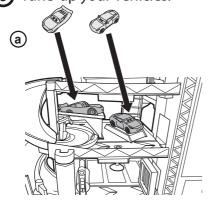


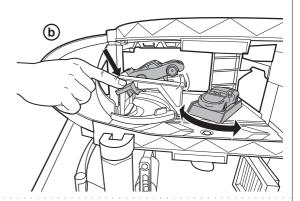


1 Ride up the elevator to all 3 levels! 2 Roll down to the service station.

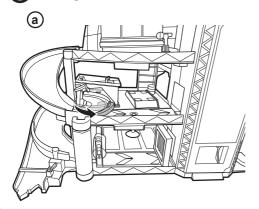


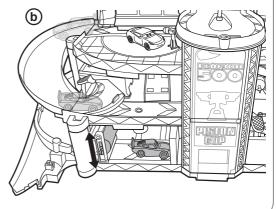
3 Tune-up your vehicles.



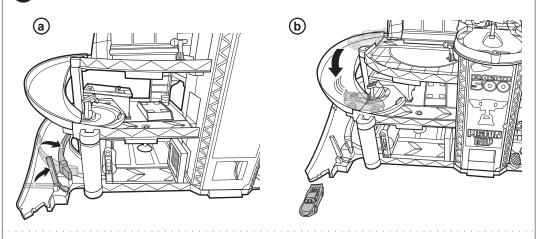


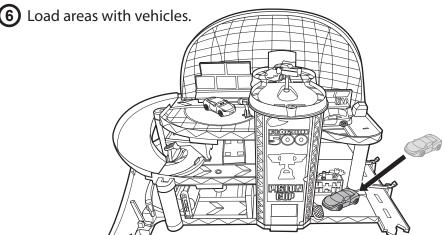
4 Change lanes and head down to the car wash!





(5) Get ready and race down the ramp to the next race!





Two vehicles included. Additional vehicles sold separately. Not for use with some Cars vehicles.

©2017 Mattel. All Rights Reserved. ® and ™ designate U.S. trademarks of Mattel, except as noted. Mattel, Inc., 636 Girard Avenue, East Aurora, NY 14052, U.S.A. Consumer Services 1-800-524-8697. Mattel U.K. Ltd., Vanwall Business Park, Maidenhead SL6 4UB. Helpline 01628 500303. Mattel Australia Pty., Ltd., Richmond, Victoria. 3121.Consumer Advisory Service - 1300 135 312. Mattel East Asia Ltd., Room 503-09, North Tower, World Finance Centre, Harbour City, Tsimshatsui, HK, China. Tel.: (852) 3185-6500. Diimport & Diedarkan Oleh: Mattel Southeast Asia Pte. Ltd., No 19-1, Tower 3 Avenue 7, Bangsar South City, No 8, Jalan Kerinchi, 59200 Kuala Lumpur, Malaysia. Tel: 03-78803817, Fax: 03-78803867.

© Disney/Pixar

www.disney.com/cars

service.mattel.com

FGF49_0970G1 1101535002_DOM

