






# **INSTRUCTIONS**

#### **CONTENTS**


Please keep these instructions for future reference as they contain important information.

ADULT ASSEMBLY REQUIRED

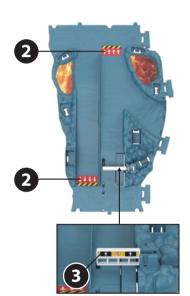
Warning: Do not aim at eyes or face. Only use projectiles supplied with this toy. Do not fire at point blank range.

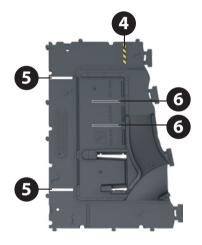


## 1 APPLY LABELS



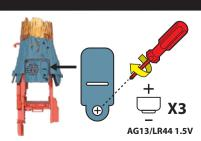


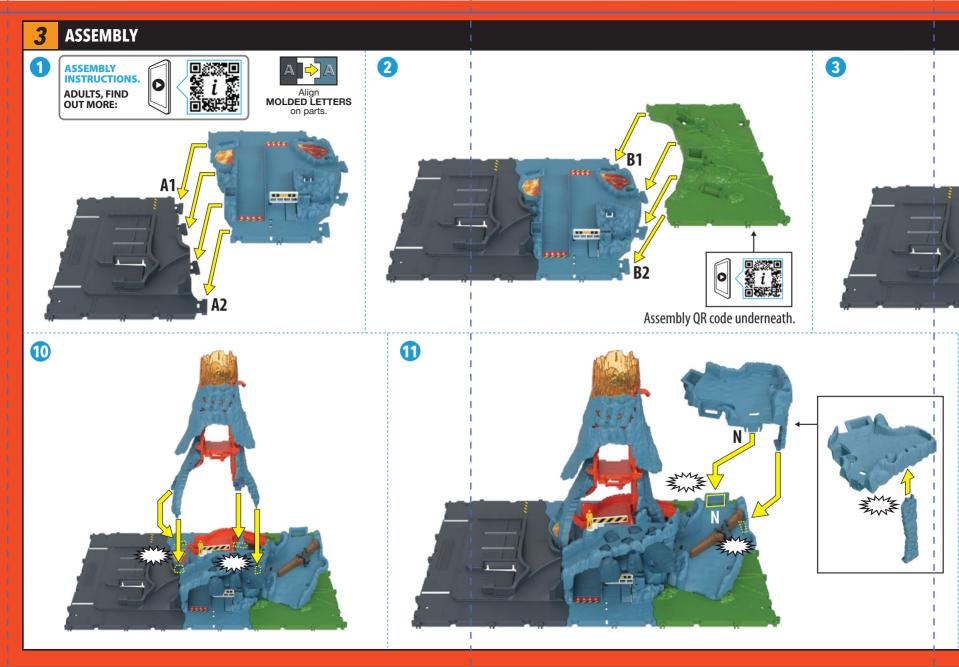




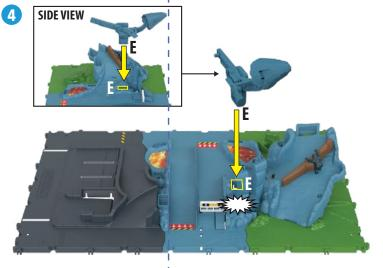
## **2** BATTERY REPLACEMENT

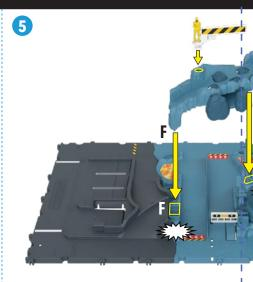
- · Batteries included are for demonstration purposes only.
- · Replace the batteries if lights dim or sounds distort.
- Unscrew the battery cover with a Phillips head screwdriver (not included).
- · Remove batteries and dispose of them safely.
- Install 3 new AG13/LR44 1.5V button cell batteries in the battery box.
- Replace battery cover and tighten screw.
- · For best performance, use only alkaline batteries.
- When exposed to an electrostatic source, the product may malfunction. To resume normal operation, remove and reinstall the batteries.

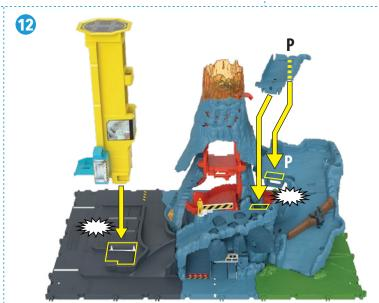


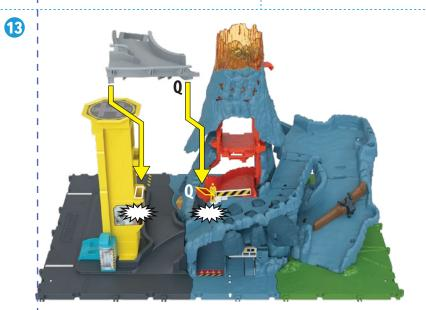


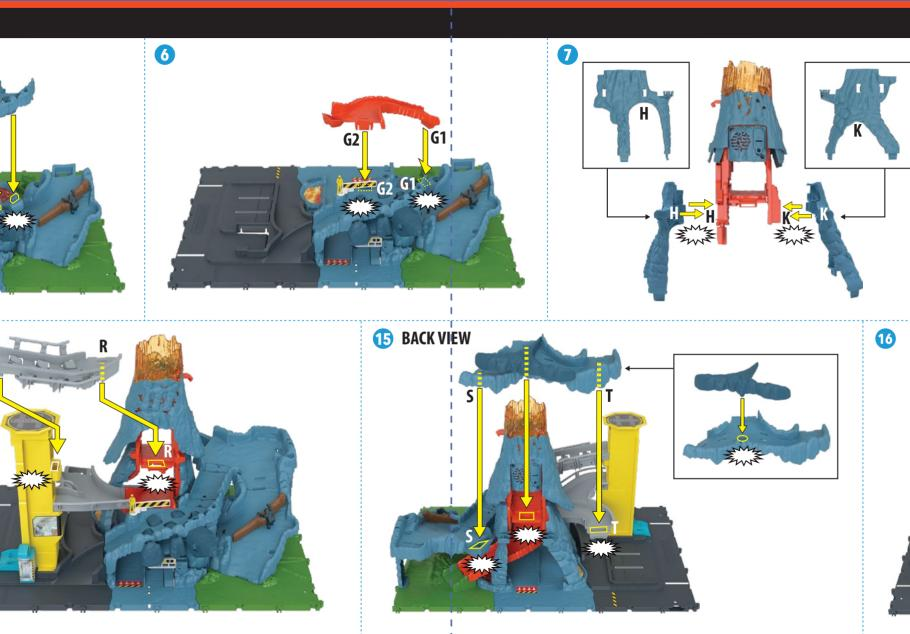


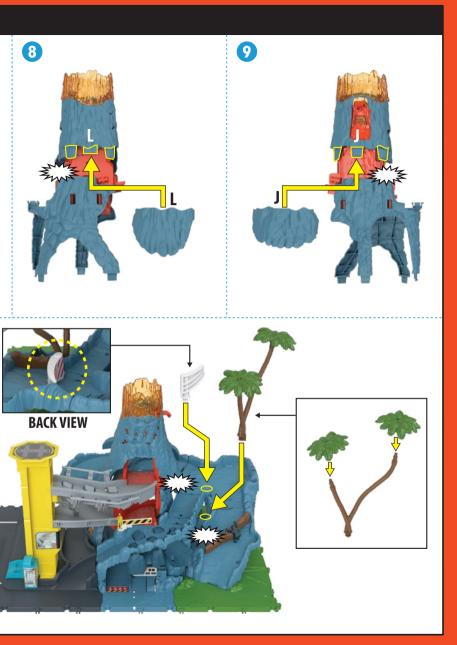




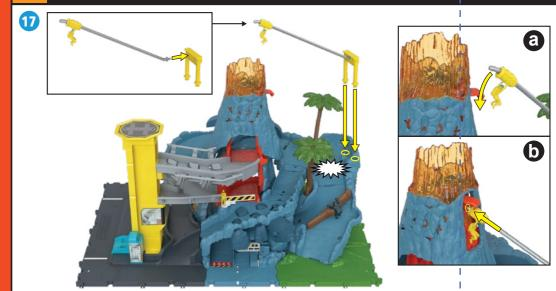




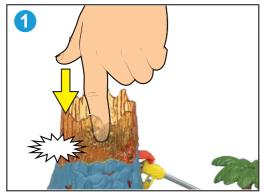


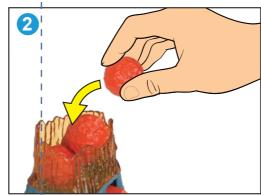


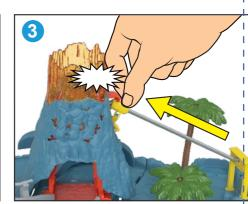
# 3 ASSEMBLY (CONTD.)













Lock and load volcano each time before play.



Drive through the volcano.



Race down to the next level!

Ride on the bumpy road!

Volcan

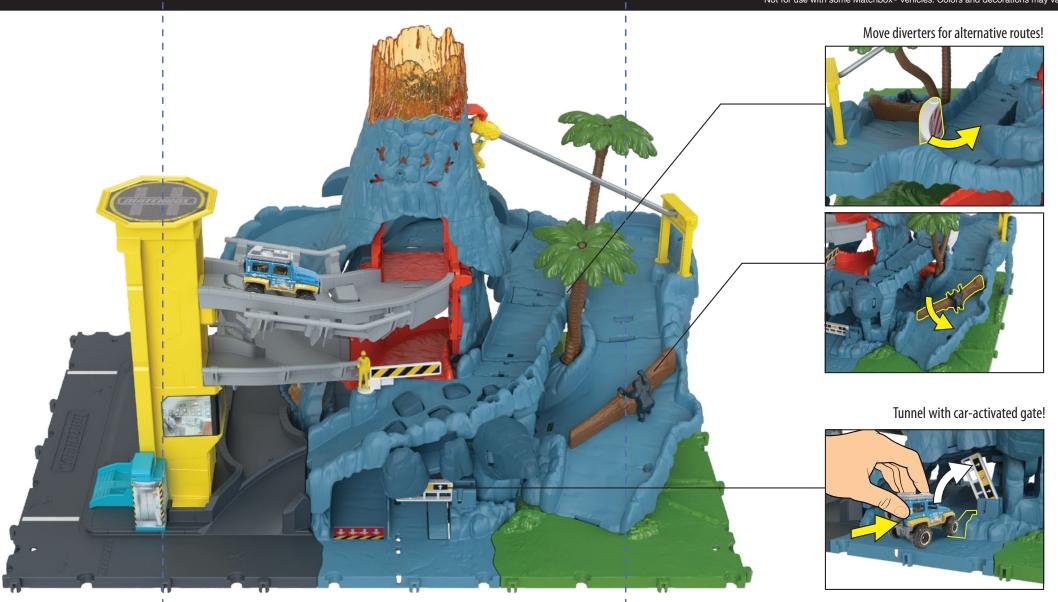
**Warning:** Do not aim at eyes or face. Only use projectiles supplied with this toy. Do not fire at point blank range.

# 4 b

Take car lift to the top.



no will erupt anytime! Get out quickly!



#### 5

#### **MORE WAYS TO PLAY**

#### **ADVERTISEMENT**

Connect to other Matchbox® or Hot Wheels® sets to expand your city!





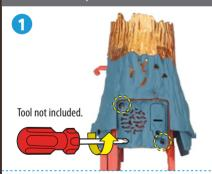


### 6

#### **DISASSEMBLE & RECYCLE**

Do this ONLY BEFORE RECYCLING the product.

Follow the steps below to remove the electronic components.





#### **F-WASTE**



DISPOSE OF ELECTRONIC WASTE AT YOUR LOCAL E-WASTE RECYCLING CENTER. DISPOSE OF REMAINING PLASTIC ACCORDING TO LOCAL PLASTIC RECYCLING GUIDELINES.

©2022 Mattel. \* and \*\*\* designate U.S. trademarks of Mattel, except as noted. Mattel, Inc., 636 Girard Avenue, East Aurora, NY 14052, U.S.A. Consumer Services 1-800-524-8697. Mattel LUK. Limited, The Porter Building, 1 Brunel Way, Slough SL 11FQ, UK. Mattel Australia Pty. Ltd., 658 Church St., Richmond, Victoria, 3121. Consumer Advisory Service - 1300 135 312. Mattel South Africa (PTY) LTD, Office 102 13, 30 Melrose Boulevard, Johannesburg 2196. Mattel East Asia Ltd., Room 503-09, North Tower, World Finance Centre, Harbour City, Tsimshatsui, HK, China. Tel.: (852) 3185-6500. Diimport & Diedarkan Oleh: Mattel Continental Asia Sdn Bhd. Level 19, Tower 3, Avenue 7, No. 8 Jalan Kerinchi, Bangas fouth, 59200 Kuala Lumpur, Malaysia.

? service mattel com