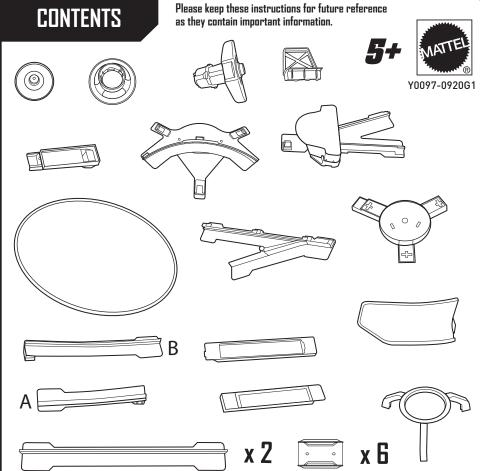




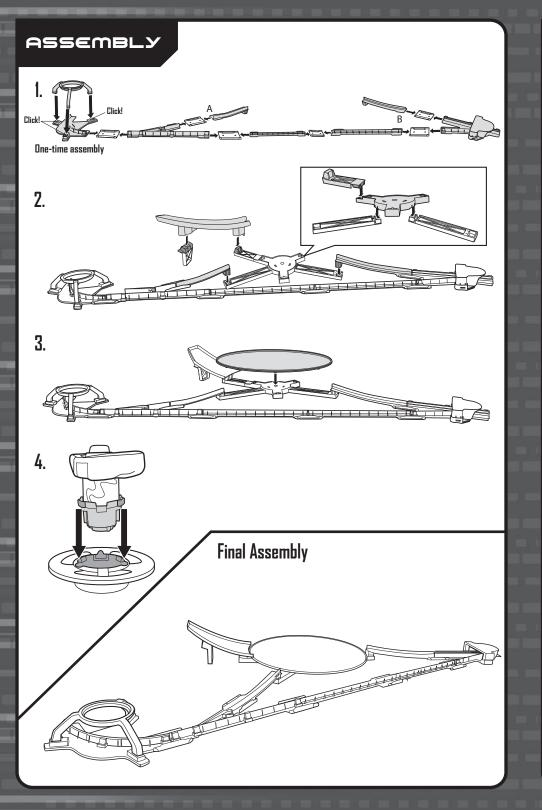
HYPER SPEED SHOWDOWN™

INSTRUCTIONS



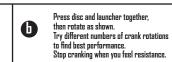
This product contains a magnet. Do not use around items that are sensitive to or affected by magnetic fields.

©2012 Mattel. All Rights Reserved. Mattel, Inc., 636 Girard Avenue, East Aurora, NY 14052, U.S.A. Consumer Relations 1-800-524-8697. • Mattel Canada Inc., Mississauga, Ontario LSR 3W2. You may call us free at 1-800-524-8697. • Mattel U.K. Ltd., Vanwall Business Park, Maidenhead SL6 4UB. Helpline 01628 500303. • Mattel Australia Pty., Ltd., Richmond, Victoria. 3121.Consumer Advisory Service - 1300 135 312 Mattel East Asia Ltd., Room 1106, South Tower, World Finance Centre, Harbour City, Tsimshatsui, HK, China. • Diimport & Diedarkan Oleh: Mattel SEA Ptd Ltd. (993532-P) Lot 13.5, 13th Floor, Menara Lien Hoe, Persiaran Tropicana Golf Country Resort, 47410 PJ. Tel:03-78803817, Fax:03-78803867.

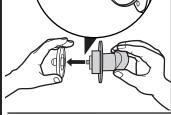


TO PLAY

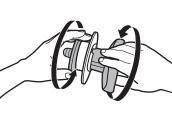
a

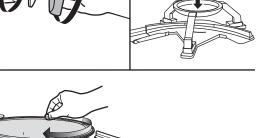


For best performance, hold button for 2 seconds before lifting launcher from platform.

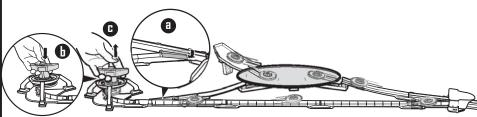


 $\pmb{2.} \text{ Spin the platform, Try different speeds!}$





3. Switch the diverter and select the Turbo Booster. Push button down, hold a few seconds, then let go to launch.



4. Switch the diverter again. Launch another disc and try to knock out the first one.

