This equipment has been tested and found to comply with the limits for a Class B digital device, pursuant to part 15 of the FCC rules. These limits are designed to provide reasonable protection against harmful interference in a residential installation. This equipment generates, uses and can radiate radio frequency energy and, if not installed and used in accordance with the instructions, may cause harmful interference to radio communications. However, there is no guarantee that interference will not occur in a particular installation. If this equipment does cause harmful interference to radio or television reception, which can be determined by turning the equipment off and on, the user is encouraged to try to correct the interference by one or more of the following measures:

Reorient or relocate the receiving antenna.

Increase the separation between the equipment and receiver.

Connect the equipment into an outlet on a circuit different from that to which the receiver is connected.

Consult the dealer or an experienced radio/TV technician for help. Mattel Inc. 333 Continental Blvd. El Segundo, CA (310) 252-2400 NOTE: Changes or modifications not expressively approved by the manufacturer responsible for compliance could void the user's authority to operate the equipment.

This device complies with part 15 of the FCC Rules. Operation is subject to the following two conditions:

- (1) This device may not cause harmful interference, and
- (2) this device must accept any interference received, including interference that may cause undesired operation.

IMPORTANT!

If you continue to experience trouble programming your Knows Your Name doll, DO NOT RETURN THE PRODUCT TO THE STORE. We're just a phone call away. Call our consumer affairs hotline toll free at 1-888-892-6123.

Questions? service.fisher-price.com

In US and Canada 1-888-892-6123

J0066

Fisher Price®

© 2006 Viacom International Inc. All Rights Reserved.

Nickelodeon, SpongeBob SquarePants and all related titles, logos and characters are trademarks of Viacom International Inc.

Created by Stopher Hillmhan

Fisher-Price, Inc., a subsidiary of Mattel, Inc.,

East Aurora, NY 14052 U.S.A.

PRINTED IN CHINA. Manufactured for Fisher-Price.

© 2006 Mattel, Inc. All Rights Reserved.

Fisher-Price and the Fisher-Price logo are U.S. trademarks of Mattel, Inc.

Packaging and address should be retained for future reference:

Mattel Canada Inc., Mississauga, Ontario L5R 3W2.

You may call us free at 1-888-892-6123.

Mattel U.K. Ltd., Vanwall Business Park, Maidenhead SL6 4UB.

Helpline 01628500303.

Mattel Australia Pty., Ltd., Richmond, Victoria. 3121.

Consumer Advisory Service - 1300 135 312.

Mattel East Asia Ltd., Room 1106, South Tower, World Finance Centre,

Harbour City. Tsimshatsui, HK. China.

Diimport & Diedarkan Oleh:

Mattel SEA Ptd Ltd. (993532-P) Lot 13.5, 13th Floor, Menara Lien Hoe,

Persiaran Tropicana Golf Country Resort, 47410 PJ.

Tel:03-78803817, Fax:03-78803867.

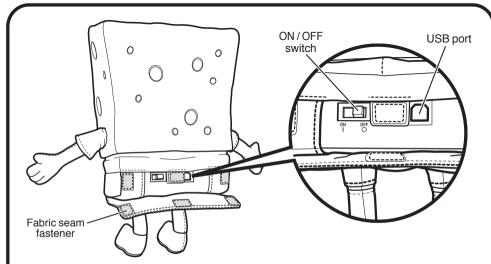
Mattel, Inc., 333 Continental Blvd., El Segundo, CA 90245 U.S.A.



EpoigeBob Knows Your Name

INSTRUCTIONS

Please keep these instructions for future reference as they contain important information.



Open the fabric seam fastener on back of SpongeBob to gain access to the battery compartment, the ON/OFF switch, and the USB port.

NOTE: Under certain conditions, the doll can malfunction and lose memory due to static electricity. If this occurs, reprogram the doll by re-attaching the USB cable and performing another download.

MINIMUM SYSTEM REQUIREMENTS:

Operating System - Windows 2000, XP or higher

CPU - 350 Mhz, 800 Mhz or above recommended

Memory - 128 MB, 256 MB recommended

Hard drive space - 250 MB, 500 MB recommended

Video Resolution - 800x600, 1024x768 recommended

Video Color Depth - 256 colors or higher

CD-ROM Speed - 4x, 8x recommended


USB – Version 1.1 or higher

NOTE: Installation time will vary depending on the computer used, but may require up to 15 minutes.

Personalizing your SPONGEBOB KNOWS YOUR NAME doll is as simple as three easy steps:

i. INSTALL THE PROGRAM

- Insert the SPONGEBOB KNOWS YOUR NAME CD into your CD-ROM drive.
- The InstallShield Wizard screen will appear and you will be asked if you want to install. Click NEXT to begin the installation.
- 3. If the InstallShield Wizard screen does NOT appear, double-click on the MY COMPUTER icon on your desktop. Next, double-click on your CD-ROM icon (usually drive "D") to open the InstallShield Wizard.



- Follow the on-screen instructions to complete the installation.
 NOTE: Installation can take up to 15 minutes depending on the computer used please be patient.
- Once the installation is complete, you will have an SpongeBob Knows Your Name icon on your desktop. You can now remove the CD-ROM from your disc drive.

ii. PERSONALIZE YOUR SETTINGS

- 1. Double-click on the SPONGEBOB KNOWS YOUR NAME icon on your desktop to start the personalization program.
- Follow the instructions on the screen to input your information in the following areas:
 - Name
 - Favorites
 - Alerts
 - Special Laff Paks

iii. DOWNLOAD TO THE DOLL

- Connect your USB cable to both the SpongeBob doll and your computer.
 If this is your first time connecting the doll to your computer, the computer will detect new hardware. Please wait for this process to complete before proceeding with the download.
- Once you have input all your personal information, click the OK button on the download screen.
 - NOTE: You must go through all the selection pages by clicking the continue button to get to the download screen.
- 3. Wait until the download is complete before disconnecting the USB cable from the doll.
 - NOTE: The download can take 2-3 minutes please be patient.
- Once the settings are downloaded to the doll, you can disconnect the USB cable.

Your SPONGEBOB KNOWS YOUR NAME doll is now ready for play!

HOW TO PLAY

- Be sure the ON/OFF switch is in the ON position. The ON/OFF switch is located on the battery box, under the fabric fastener.
- Press the doll's tummy to activate phrases and Laff Paks.
- Your SPONGEBOB KNOWS YOUR NAME doll will also speak randomly at selected times of the day based on the settings you input.

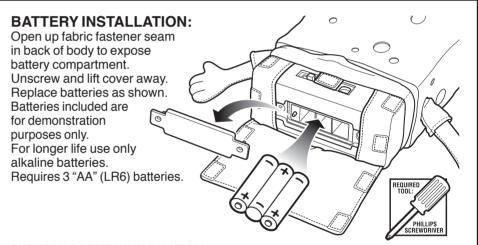
CHANGING YOUR SETTINGS

To change any of the settings in your doll, simply:

- 1. Reconnect the doll to the computer using the USB cable.
- 2. Double-click on the SPONGEBOB KNOWS YOUR NAME icon on your desktop. You do not need to re-insert the CD-ROM into the disc drive.
- 3. Follow the instructions on your screen to change any of the settings.
- 4. Download the new settings to your doll by clicking the download button.

NOTE:

For additional instructions, refer to the HELP section on your KNOWS YOUR NAME software.



BATTERY SAFETY INFORMATION

In exceptional circumstances batteries may leak fluids that can cause a chemical burn injury or ruin your toy (product). To avoid battery leakage;

- Non-rechargeable batteries are not to be recharged.
- Rechargeable batteries are to be removed from the toy before being charged (if designed to be removable).
- Rechargeable batteries are only to be charged under adult supervision (if designed to be removable).
- Do not mix alkaline, standard (carbon-zinc), or rechargeable (nickel-cadmium) batteries.
- . Do not mix old and new batteries.
- Only batteries of the same or equivalent type as recommended are to be used.
- Batteries are to be inserted with the correct polarity.
- Exhausted batteries are to be removed from the toy.
- The supply terminals are not to be short-circuited.
- Dispose of battery(ies) safely.
- Do not dispose of this toy in a fire. The batteries inside may explode or leak.